

FORT PAYNE CITY

SCHOOL SYSTEM SNAPSHOT: 2020 EDITION* P.O. Box 681029 | Fort Payne, AL 35968 | (256) 845-0915, Ext. 22

Superintendent **Board Members** James B. Cunningham

James B. Durham, Randy J. McClung, R. Neal Baine, Carolyn Martin, Kathy Prater

By the Numbers

| | Schools ¹ | 4 |
|---|---|---------------------|
| | Students/ADM ² | 3,176 |
| × | Free & Reduced Lunch | 67% |
| | Community Eligibility Program | 44% |
| | Number of Route Buses ³ State-Funded Buses ⁴ Students Bused | |
| * | Full-Time Employees Teachers | 1,697 356 200 |
| | Principals/ Assistant Principals | 9 |
| | Counselors Librarians | 6 4 |
| | Other Certified Employees | 13 |
| | Support Personnel | |

¹ Schools with enrollment, including Alternative and Career Technical Education



\$1,962,970

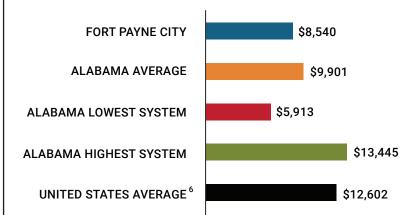
Cost of One Month's Operation 5



Number of Months Reserve Balance

Compare Your School System

Total Per-Pupil Expenditures (PPE)



Fort Payne City

Per Pupil Expenditures

Federal PPE Rank 62 State PPE Rank _____128

Local PPE Rank _____112



Per Pupil Expenditures among 137 systems

OVERALL SYSTEM RANK 132

² Average Daily Membership

³ Data collected in FY16 and used for FY18 funding

⁴ Percent of school system bus fleet renewal eligible for state funding

 $^{^{\}rm 5}$ Calculation excludes Transportation Fleet Renewal and Public School Fund Capital Outlay

⁶ 2017-2018 NEA Rankings of the States

School System Revenue

How was your school system funded?1

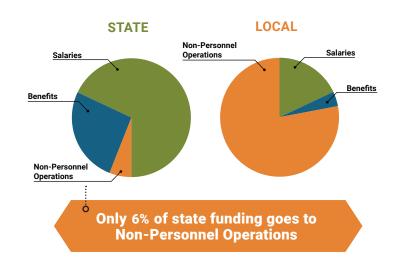


School System Spending

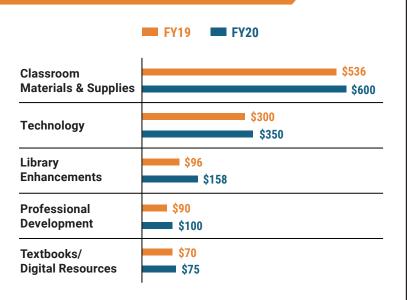
How did your school system spend state & local dollars?

| | STATE SPENDING ^{2,3} | LOCAL SPENDING ² |
|-----------------------------|----------------------------------|--------------------------------|
| Salaries | \$13,056,411 | \$670,492 |
| Benefits | \$5,169,573 | \$153,737 |
| Non-Personnel Operations | \$1,078,284 | \$2,893,676 |
| TOTAL | \$19,304,267 | \$3,717,906 |

Revenues and expenditures may contain nominal variances



Instructional Support



Educational Advancement & Technology Fund



⁴These one-time supplemental funds may be used for repairs and deferred maintenance, classroom instructional supplies, insurance for facilities, transportation, technology and school safety measures.

System Debt

TOTAL DEBT⁵ **DEBT PER STUDENT** \$594,483 \$187

⁵The debt totals in system audit reports may differ due to audit adjustments



Sally Smith, J.D. **Executive Director**

Lissa Tucker, J.D. Director of Government Relations 43 South Jackson Street Montgomery, Alabama 36104

1-800-562-0601 | AlabamaSchoolBoards.org

² Does not include debt service or capital outlay

³ Includes 10-mill match